


1055595-T01-A

© 版权为科勒中国有限公司所有, 2005

© Copyright Kohler China Ltd., 2005

• 用一个13毫米的钻头, 在切割口 的内侧钻出一个导孔。 • 沿着自切割模板勾画出来的炭笔 划线的内侧,切开台面。



 Drill a 1/2 " (13mm) hole on the inside of the outline. Cut the opening in the countertop along the inside edge of the pencil line.

CAUTION: Risk of personal injury or product damage. Large lavatories are very

outside edge of the lavatory.

IF THE FAUCET AND DRAIN ARE NOT INSTALLED, INSTALL THEM AT THIS TIME

BE SURE TO FOLLOW ALL **INSTRUCTIONS PACKED WITH**

Apply sealant to the inside of the

Spread the sealant evenly with a

CAUTION: Risk of personal injury or product damage.

Large lavatories are very

Carefully position the lavatory in

excess sealant, and fill any voids

lavatory into place.

the cutout, and press down

heavy. Get help lifting the

Remove the lavatory.

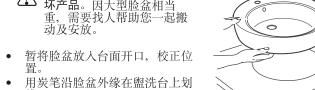
THE PRODUCT.

pencil line.

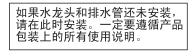
putty knife.

firmly.

小心:提防身体受伤或者损坏产品。因大型脸盆相当重,需要找人帮助您一起搬动及安放。



heavy. Get help lifting the lavatory into place. Temporarily position the lavatory in the opening, and adjust to fit. Trace a pencil line around the



• 沿炭笔导线内侧涂密封胶。

• 然后将脸盆移开。

• 用涂油灰刀将其抹匀。



小心:提防身体受伤或者损坏产品。因大型脸盆相当重,需要找人帮助您一起搬

动及安放。



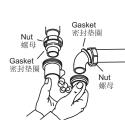
外缘与台面之间有缝隙, 即用胶

 检查脸盆的位置正确。 后,方可继续进行安装。



连接供水

 连接排水装置。 • 连接水龙头供水管并且完成水龙 头安装。一定要遵循水龙头包装 上的所有使用说明。



as needed. Verify that the lavatory has not moved out of position.

Immediately wipe away any

 Allow the sealant to cure for at least 30 minutes before proceeding.

CONNECT **SUPPLIES**

 Connect the drain assembly. Connect the faucet supply lines and complete the faucet installation. Be sure to follow all instructions packed with the

用户须知 (护理和清洁)

用松油或油漆稀释剂。

本产品自购买之日起即获得本公司一年的质量保 证。在质保期内,凭购货发票,科勒公司将免费承 担由制造质量引起的任何问题。经核查后,科勒中 国有限公司有权决定是修理、更换、还是作适当的

这里所指的担保,包括产品,都已明确地限制在该担保期之内。科勒中国有限公司对其后出现的损坏 不负有任何责任。担保也不包括外观损伤、使用不 当以及未按说明书安装的损失。

为购货凭证):

科勒(中国)投资有限公司 中央客户服务中心 上海市卢湾区淮海中路138号 上海广场19楼 邮编: 200021

这是我们全部的书面担保。

IMPORTANT CONSUMER INFORMATION (CARE AND CLEANING)

脸盆的表面。要清除顽固污垢,油漆或柏油,可使 ABRASIVES on this product, as they will scratch and ruin the surface. Stubborn stains, paint, or tar can be removed with turpentine or paint thinner.

陶瓷及浴缸产品及配件担保——一年有 Plumbing Fixtures and Fittings **Limited One-year Warranty**

科勒公司担保其陶瓷及浴缸产品及配件在制造工艺 Kohler plumbing fixtures and fittings are warranted to be free of manufacturing defects.

> This product is warranted for one year from date of purchase. Kohler China will be responsible for any problems caused by manufacturing defects provided with the invoice. Kohler China will, at its election, repair, replace or make appropriate adjustment where Kohler China inspection discloses any such defects occurring in normal usage within one year after purchase.

Implied warranties including that of merchantability and fitness for a particular purpose are expressly limited in duration to the duration of this warranty, Kohler China disclaims any liability for special, incidental or consequential damages. Damages to the product caused by misuse, abuse and installation that is not in accordance with the owner's manual are not covered by this warranty.

为获得快捷的担保服务,请联系您的销售商; 您也 To obtain quick warranty service, please contact 可写信给科勒中国有限公司(请出示销售发票原件作 your dealer, or write to Kohler China. (Original sales receipt must be provided as the proof of purchase.)

> Kohler China Investment Company Ltd. Central Customer Service Center 19/F, Shanghai Square, 138 Huai Hai Road, Luwan District, Shanghai, PRC Zip Code: 200021

This is our exclusive written warranty.