



### **Features**

- Freestanding design creates a striking focal point in your bathing area.
- 17" (432 mm) depth offers a deep soaking experience.
- Integral lumbar support.
- Slotted overflow allows for deep soaking.
- Center toe-tap drain with KOHLER Lithocast® cover.

#### Material

KOHLER Lithocast® Gloss cast resin.

## Installation

Freestanding.

# **Recommended Products/Accessories**

K-23726 Drain treatment K-23732 Tub & shower cleaner



Codes/Standards CSA B45.5/IAPMO Z124

**KOHLER® Plastic Baths and Shower Bases Lifetime Limited Warranty** 

See website for detailed warranty information.

**Available Colors/Finishes** 

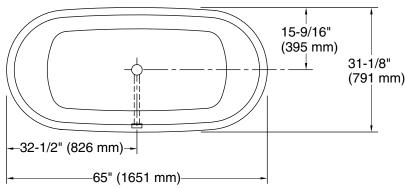
Color tiles intended for reference only.

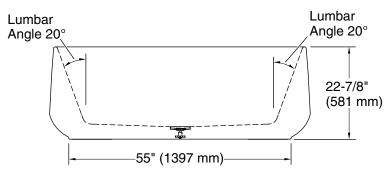
Color Code Description

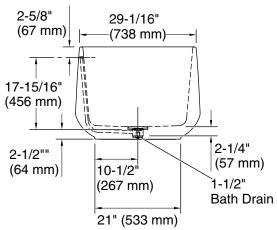
0 White











### **Technical Information**

All product dimensions are nominal.

Installation: Freestanding
Drain location: Center

Basin area, bottom: 48-5/16" x 24-5/16" (1228 mm x

618 mm)

Basin area, top: 61-3/16" x 27-7/16" (1554 mm x

696 mm)

Weight: 320 lbs (145.1 kg)

Minimum floor load: 133.5 lbs/ft<sup>2</sup> (651.8 kg/m<sup>2</sup>)

Water depth: 17-1/8" (435 mm) Water capacity: 90 gal (340.7 L)

Template: Footprint, 1314997, not required, not

included

# **Notes**

Measure your actual product for rough-in details.

Install this product according to the installation instructions.

The hot water supply should be 70% of the capacity of the bath or greater. Installations will vary.

Allow for 3" (76 mm) diameter of clearance around the drain pipe on finished floor material to prevent drain body interference during installation.

