

Thoreau® Bathroom Sink K-2907-1

Features

- With overflow
- Single hole faucet
- 24" (610 mm) x 18" (457 mm)

Material

KOHLER® enameled cast iron.



ADA CSA B651 OBC

Codes/Standards

ASME A112.19.1/CSA B45.2 All applicable US Federal and State material regulations ADA ICC/ANSI A117.1 CSA B651 OBC

Lifetime Limited Warranty for KOHLER® Cast Iron Components

See website for detailed warranty information.

Available Color/Finishes

Color tiles intended for reference only.

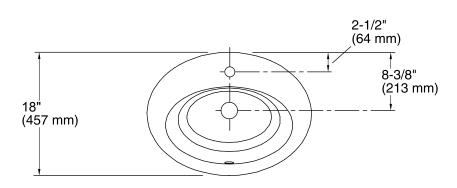
Color	Code	Description
	0	White
	96	Biscuit
	47	Almond

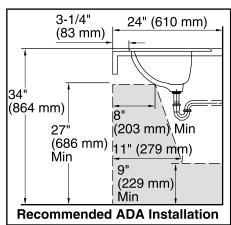


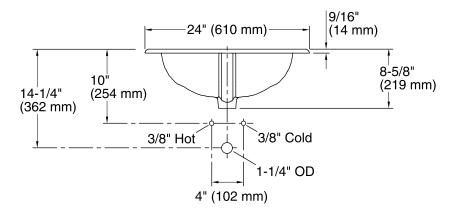


Thoreau®

Bathroom Sink K-2907-1







Technical Information

All product dimensions are nominal.

Installation: Drop-in

Number of deck holes: 1

Faucet hole(s): 1-3/8" (35 mm)

Drain hole: 1-11/16" (43 mm)

Template: 114535-7, required, included

Notes

Install this product according to the installation instructions.

NOTICE: Countertop manufacturer or cutter must use the current product template available at www.kohler.com, or by calling 1-800-4KOHLER. Kohler Co. is not responsible for cutout errors when the incorrect cutout template is used.

ADA, OBC, CSA B651 compliant when installed to the specific requirements of these regulations.

